Wilson

Stringing Instructions



Cirrus One BLX

String Pattern
16 Mains x 19 Crosses

String Length
One 38' (11.6 m) length (ss: 10') or 20' (6.1 m) mains
and 18' (5.5 m) crosses. Start mains at throat.
Mains skip 7T, 9T, 7H and 9H. Tie off mains at 8T.
If one-piece stringing: Start X's at bottom at 7T. Tie off X's at 5H.
If two-piece stringing: Start X's at top at 7H. Tie off X's at 5H & 11T.

Recommended String Tension
55 - 65 lbs. (25 - 29 kgs.)

WILSON.COM ©2009 WILSON SPORTING GOODS CO. EST. 1914

Wilson

Stringing Instructions



Coral Wave BLX

String Pattern
16 Mains x 19 Crosses

String Length
One 38' (11.6 m) length (ss: 10') or 20' (6.1 m) mains
and 18' (5.5 m) crosses. Start mains at throat.
Mains skip 7T, 9T, 7H and 9H. Tie off mains at 6T.
If one-piece stringing: Start X's at bottom at 7T. Tie off X's at 5H.
If two-piece stringing: Start X's at top at 7H. Tie off X's at 5H & 11T.

Recommended String Tension
55 - 65 lbs. (25 - 29 kgs.)

WILSON.COM ©2009 WILSON SPORTING GOODS CO. EST. 1914

Wilson

Stringing Instructions



K Bold

String Pattern
16 Mains x 20 Crosses

String Length
One 38' (11.6 m) length (ss: 10') or 20' (6.1 m) mains
and 18' (5.5 m) crosses. Start mains at throat.
Mains skip 7T, 9T, 7H and 9H. Tie off mains at 6T.
If one-piece stringing: Start X's at bottom at 7T. Tie off X's at 5H.
If two-piece stringing: Start X's at top at 7H. Tie off X's at 5H & 5T.

Recommended String Tension
53 - 63 lbs. (24 - 28 kgs.)

 ©2009 WILSON SPORTING GOODS CO. EST. 1914

Wilson

Stringing Instructions



K Fierce FX

String Pattern
16 Mains x 19 Crosses

String Length
One 38' (11.6 m) length (ss: 10') or 20' (6.1 m) mains
and 18' (5.5 m) crosses. Start mains at throat.
Mains skip 7T, 9T, 7H and 9H. Tie off mains at 6T.
If one-piece stringing: Start X's at bottom at 7T. Tie off X's at 5H.
If two-piece stringing: Start X's at top at 7H. Tie off X's at 5H & 11T.

Recommended String Tension
53 - 63 lbs. (24 - 28 kgs.)

WILSON.COM ©2009 WILSON SPORTING GOODS CO. EST. 1914

Wilson

Stringing Instructions



Khamsin Five 108 BLX

String Pattern
16 Mains x 20 Crosses

String Length
One 38' (11.6 m) length (ss: 10') or 20' (6.1 m) mains
and 18' (5.5 m) crosses. Start mains at throat.
Mains skip 7T, 9T, 7H and 9H. Tie off mains at 6T.
If one-piece stringing: Start X's at bottom at 7T. Tie off X's at 5H.
If two-piece stringing: Start X's at top at 7H. Tie off X's at 5H & 5T.

Recommended String Tension
53 - 63 lbs. (24 - 28 kgs.)

WILSON.COM ©2009 WILSON SPORTING GOODS CO. EST. 1914

Wilson

Stringing Instructions



Pro Open BLX

String Pattern
16 Mains x 19 Crosses

String Length
One 35' (10.7 m) length (ss: 9'5") or 19' (5.8 m) mains
and 16' (4.9 m) crosses. Start mains at throat.
Mains skip 8T and 8H. Tie off mains at 6T.
If one-piece stringing: Start X's at bottom at 8T. Tie off X's at 5H.
If two-piece stringing: Start X's at top at 8H. Tie off X's at 5H & 11T.

Recommended String Tension
53 - 63 lbs. (24 - 28 kgs.)

WILSON.COM ©2009 WILSON SPORTING GOODS CO. EST. 1914

Wilson

Stringing Instructions



Pro Team FX BLX

String Pattern
16 Mains x 19 Crosses

String Length
One 35' (10.7 m) length (ss: 9'5") or 19' (5.8 m) mains
and 16' (4.9 m) crosses. Start mains at throat.
Mains skip 8T and 8H. Tie off mains at 6T.
If one-piece stringing: Start X's at bottom at 8T. Tie off X's at 5H.
If two-piece stringing: Start X's at top at 8H. Tie off X's at 5H & 11T.

Recommended String Tension
53 - 63 lbs. (24 - 28 kgs.)

WILSON.COM ©2009 WILSON SPORTING GOODS CO. EST. 1914

Wilson

Stringing Instructions



Pro Tour BLX (18 x 20)

String Pattern
18 Mains x 20 Crosses

String Length
One 37' (11.2 m) length (ss: 10') or 20' (6.1 m) mains
and 17' (5.2 m) crosses. Start mains at head.
Mains skip 9T and 9H. Tie off mains at 7T.
If one-piece stringing: Start X's at bottom at 9T. Tie off X's at 7H.
If two-piece stringing: Start X's at top at 9H. Tie off X's at 7H & 12T.

Recommended String Tension
50 - 60 lbs. (23 - 27 kgs.)

 ©2009 WILSON SPORTING GOODS CO. EST. 1914

Wilson

Stringing Instructions



Six One 95 BLX (18 x 20)

String Pattern
18 Mains x 20 Crosses

String Length
One 37' (11.2 m) length (ss: 10') or 20' (6.1 m) mains
and 17' (5.2 m) crosses. Start mains at head.
Mains skip 8T, 10T, 8H and 10H. Tie off mains at 9T.
If one-piece stringing: Start X's at bottom at 8T. Tie off X's at 5H.
If two-piece stringing: Start X's at top at 8H. Tie off X's at 5H & 13T.

Recommended String Tension
50 - 60 lbs. (23 - 27 kgs.)

WILSON.COM ©2009 WILSON SPORTING GOODS CO. EST. 1914

Wilson

Stringing Instructions



Six One 95 BLX

String Pattern
16 Mains x 18 Crosses

String Length
34' (10.4 m) length (ss: 9'6") or 18' (5.5 m) mains
and 16' (4.9 m) crosses. Start mains at throat.
Mains skip 7T, 9T, 7H & 9H. Tie off mains at 8T.
If one-piece stringing: Start X's at bottom at 7T. Tie off X's at 5H.
If two-piece stringing: Start X's at top at 7H. Tie off X's at 5H & 11T.

Recommended String Tension
50 - 60 lbs. (23 - 27 kgs.)

 ©2009 WILSON SPORTING GOODS CO. EST. 1914

Wilson

Stringing Instructions

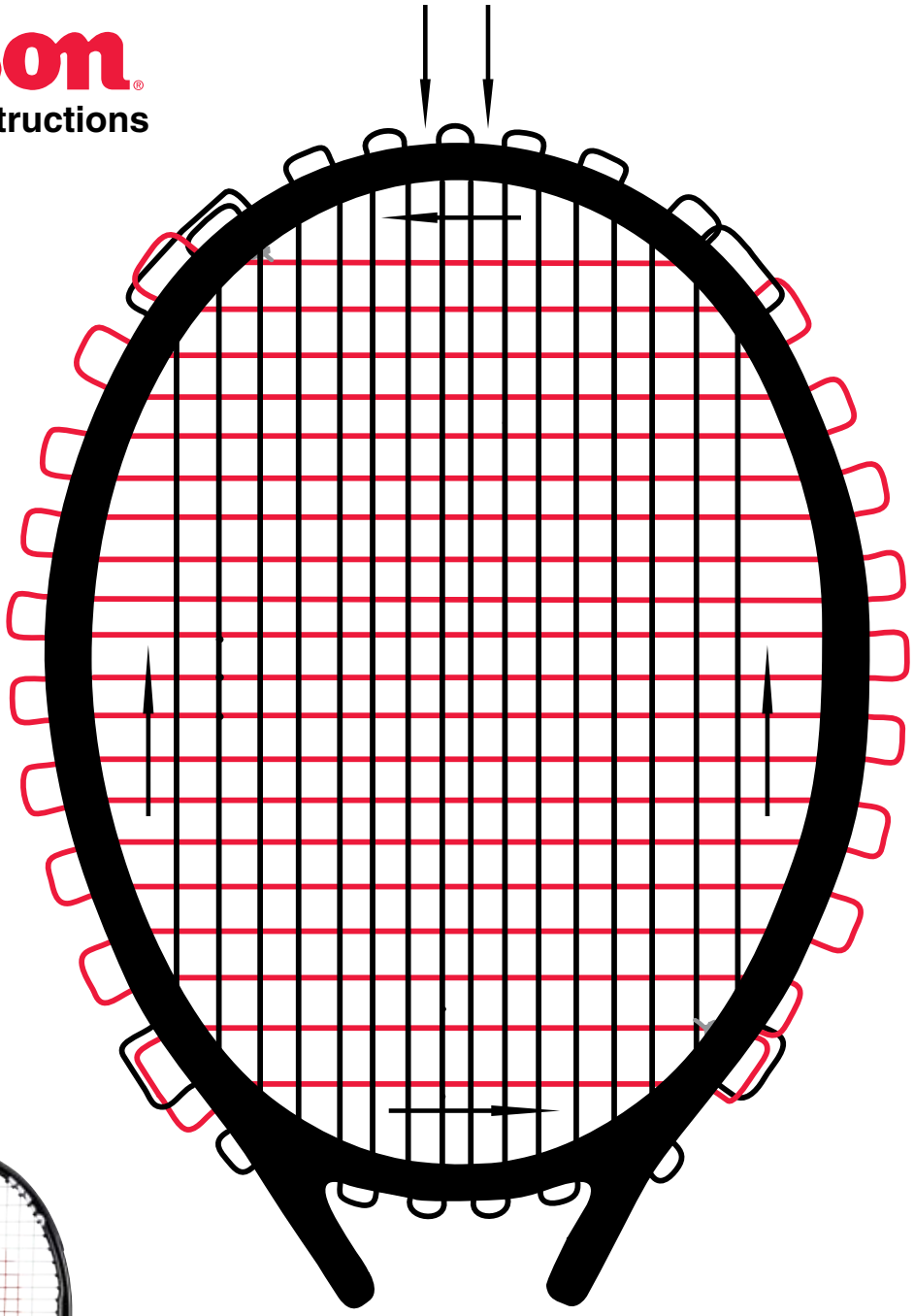

Six One Lite BLX 103

String Pattern
16 Mains x 20 Crosses

String Length
One 38' (11.6 m) length (ss: 10') or 20' (6.1 m) mains
and 18' (5.5 m) crosses. Start mains at head.
Mains skip 7T, 9T, 7H and 9H. Tie off mains at 6H.
If one-piece stringing: Start X's at top at 7H. Tie off X's at 9T.
If two-piece stringing: Start X's at top at 7H. Tie off X's at 6T & 4H.

Recommended String Tension
53 - 63 lbs. (24 - 28 kgs.)

WILSON.COM ©2009 WILSON SPORTING GOODS CO. EST. 1914

Wilson

Stringing Instructions



Six One Team BLX

String Pattern
18 Mains x 20 Crosses

String Length
One 37' (11.2 m) length (ss: 10') or 20' (6.1 m) mains
and 17' (5.2 m) crosses. Start mains at throat.
Mains skip 8T, 10T, 8H and 10H. Tie off mains at 7H.
If one-piece stringing: Start X's at bottom at 8T. Tie off X's at 6T.
If two-piece stringing: Start X's at top at 8H. Tie off X's at 5H & 14T.

Recommended String Tension
50 - 60 lbs. (23 - 27 kgs.)

WILSON.COM ©2009 WILSON SPORTING GOODS CO. EST. 1914

Wilson

Stringing Instructions



Six One Tour 90 BLX

String Pattern
16 Mains x 19 Crosses

String Length
One 38' (11.6 m) length (ss: 10') or 20' (6.1 m) mains
and 18' (5.5 m) crosses. Start mains at throat.
Mains skip 7T, 9T, 7H and 9H. Tie off mains at 6T.
If one-piece stringing: Start X's at bottom at 7T. Tie off X's at 5H.
If two-piece stringing: Start X's at top at 7H. Tie off X's at 5H & 11T.

Recommended String Tension
50 - 60 lbs. (23 - 27 kgs.)

WILSON.COM ©2009 WILSON SPORTING GOODS CO. EST. 1914

Wilson

Stringing Instructions



Surge BLX

String Pattern
16 Mains x 19 Crosses

String Length
One 35' (10.7 m) length (ss: 9'5") or 19' (5.8 m) mains
and 16' (4.9 m) crosses. Start mains at throat.
Mains skip 8T and 8H. Tie off mains at 6T.
If one-piece stringing: Start X's at bottom at 8T. Tie off X's at 5H.
If two-piece stringing: Start X's at top at 8H. Tie off X's at 5H & 11T.

Recommended String Tension
50 - 60 lbs. (23 - 27 kgs.)

 ©2009 WILSON SPORTING GOODS CO. EST. 1914

Wilson

Stringing Instructions



Tidal Wave BLX

String Pattern
16 Mains x 19 Crosses

String Length
One 38' (11.6 m) length (ss: 10') or 20' (6.1 m) mains
and 18' (5.5 m) crosses. Start mains at throat.
Mains skip 7T, 9T, 7H and 9H. Tie off mains at 6T.
If one-piece stringing: Start X's at bottom at 7T. Tie off X's at 5H.
If two-piece stringing: Start X's at top at 7H. Tie off X's at 5H & 11T.

Recommended String Tension
53 - 63 lbs. (24 - 28 kgs.)

 ©2009 WILSON SPORTING GOODS CO. EST. 1914

Wilson

Stringing Instructions



Tour 95 BLX

String Pattern
16 Mains x 20 Crosses

String Length
One 38' (11.6 m) length (ss: 10') or 20' (6.1 m) mains
and 18' (5.5 m) crosses. Start mains at throat.
Mains skip 7T, 9T, 7H and 9H. Tie off mains at 6T.
If one-piece stringing: Start X's at bottom at 7T. Tie off X's at 5H.
If two-piece stringing: Start X's at top at 7H. Tie off X's at 5H & 5T.

Recommended String Tension
50 - 60 lbs. (23 - 27 kgs.)

WILSON.COM ©2009 WILSON SPORTING GOODS CO. EST. 1914